Canon ir2025i manual



File Name: Canon ir2025i manual.pdf

Size: 4000 KB

Type: PDF, ePub, eBook

Category: Book

Uploaded: 8 May 2019, 12:58 PM **Rating:** 4.6/5 from 849 votes.


Download Now!

Please check the box below to proceed.

I'm not a robot	2
	reCAPTCHA
	Privacy - Terms

Book Descriptions:

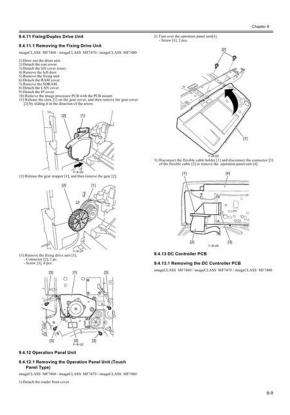
Canon ir2025i manual



In this document are contains instructions and explanations on everything from setting up the device for the first time for users who still didn't understand about basic function of the camera. Canon iR2025i user manual Files with a.pdf extension can be viewed and printed consistently by anyone, regardless of platfor. This page requires Javascript. Modify your browsers settings to allow Javascript to execute. See your browsers documentation for specific instructions. To install your download click on the name of the downloaded file. Canon Authorized Dealers provide the highest quality service and are supported by Canoncertified technicians using Canon Genuine parts. Please contact your Canon Authorized dealer for all your service needs. Need to find a dealer The driver may be included in your OS or you may not need a driver. Recommended Drivers File Name Date File Size Optional Drivers File Name Date File Size Recommended Software File Name Date File Size Optional Software File Name Date File Size Recommended Manuals File Name Date File Size Optional Manuals File Name Date File Size. It can be assumed that most parts are interchangeable, however some machines may be modified so that supply items toner, developer, imaging, and drum cartridges may not be compatible. Please contact us for options. Precision Roller is in no way affiliated, sponsored or endorsed by these copyright owners or their affiliates or dealers This website uses a secure server to encrypt all sensitive information. By parts code you can check what other devices it is used. You can print your Parts List or export to Excel to further work with it. We only help you to create your parts list for request from your suppliers. Add your headers and comments. Use saved Parts Lists as templates to create new lists. Change the contents of the old list and save it as new. You can add, delete list items, change headers, comments and quantity of spare parts.http://anesaportugal.org/upload/dream-maker-eclipse-spa-manual.xml

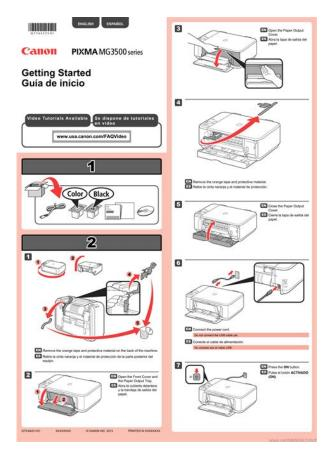
canon ir2025i manual, canon ir2025i service manual, canon ir2025 manual, canon

ir2025i user manual, canon ir2025i manual, canon ir2025i manual pdf, canon ir2025i manual download, canon ir2025i manual free, canon ir2025i manual downloads.



Lastmanuals provides you a fast and easy access to the user manual CANON IR2025I. We hope that this CANON IR2025I user guide will be useful to you. Read this guide first. Please read this guide before operating this product. After you finish reading this guide, store it in a safe place for future reference. The manuals for this machine are divided as follows. The manuals supplied with optional equipment are included in the list below. Depending on the system configuration and product purchased, some manuals may not be needed. Guides with this symbol are printed manuals. Specifying Common SettingsThe numbers on the screen represent the following paper sources. Paper Drawer 1 Paper Drawer 2 optional for imageRUNNER 2018i Paper Drawer 3 optional Paper Drawer 4 optional The imageRUNNER 2022i with optional FinisherU2, Additional Finisher TrayC1, and Cassette Feeding ModuleQ1 attached. Specifying Common SettingsSpecifying Common Settings. Energy Consumption in the Sleep Mode. You can set the amount of energy that the machine consumes when it is in the Sleep mode. Specifying Common SettingsOutput Tray Designation. You can designate the machines output trays to be used for specific functions. However, the Tray Designation settings may differ, depending on the options that are attached to the machine. Inner 2 Way TrayE2. Tray A Tray B. Copy, Printer, Receive, Other Copy, Printer, Receive, OtherFinisherU2 and Additional Tray A Finisher TrayC1 Tray B. Copy, Printer, Receive, Other Copy, Printer, Receive, Other. IMPORTANT The Tray Designation mode is available only if the optional FinisherU2 or Inner 2 Way TrayE2 is attached to the machine. NOTE The same output tray can be designated for multiple functions. Specifying Common SettingsSpecifying Common SettingsThe imageRUNNER 2022i with the optional Inner 2 Way TrayE2 and Cassette Feeding ModuleQ1 attached. The imageRUNNER 2022i with the optional FinisherU2, Additional Finisher TrayC1 and Cassette Feeding ModuleQ1

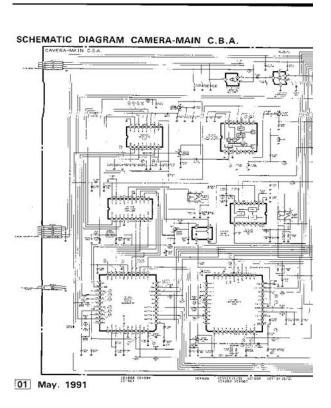
attached.https://centurionrlty.com/uploads/dream-maker-spas-x400-manual.xml



If you want to use an output tray for only one function, select only that function. The selected mode is set. Specifying Common SettingsStandard Paper for the Stack Bypass. You can set the paper size and type that the stack bypass uses beforehand. Contacting Your Local Authorized Canon Dealer. If a message like the one shown below appears, follow the procedure described below. Pulling on the power cord may expose or snap the core wire, or otherwise damage the power cord. If the power cord is damaged, this could cause an electricity leak and result in a fire or electrical shock. In any way cant Lastmanuals be held responsible if the document you are looking for is not available, incomplete, in a different language than yours, or if the model or language do not match the description. Lastmanuals, for instance, does not offer a translation service. You can print, zoom or read any diagram, picture or page from this Service Manual. Every chapter on this manual is fully detailed and contain all the simulation codes, trouble codes, maintenance procedures, reset procedures, diagnose procedures of Canon iR2030, iR2025, iR2022, iR2018 Series photocopier. You can find easily everything what do you need. To see what contain, please read table of contents. Please solve the quiz What is the capital letter of d If you are on an older 32bit version of Windows XP then open the 32BIT folder. If you have a newer 64bit version of windows then open the x64 folder. Click the Yes button to accept the License agreement. Tick Set Printer Information and click the Next button. Well assume youre ok with this, if you stay. Plus, the imageRUNNER 2025i provides blackandwhite and fullcolor document distribution capabilities incorporating Canons PDF High Compression technology for efficient handling of color documents on your network.


Whether youre growing a company, or a corporate workgroup, the imageRUNNER 2025i will give you the tools you need to create and distribute the information that fuels your business. Finisher TrayC1 Opt. And by having access to our ebooks online or by storing it on your computer, you have convenient answers with Ir2030 Manual English. To get started finding Ir2030 Manual English, you are right to find our website which has a comprehensive collection of manuals listed. Our library is the biggest of these that have literally hundreds of thousands of different products represented. I get my most wanted eBook Many thanks If there is a survey it only takes 5 minutes, try any survey which works for you. If you do not plan to use one of these settings, it is recommended that you turn

them off. A dynamic DNS server is required for using dynamic DNS updating. For example, you can allow general users to print via print server and reject them to access to the Remote UI while administrators are allowed to use all functions. Configure the settings to permit the protocol or print application. Fa mere at vide om vores brug af cookies og rediger dine cookieindstillinger her. Du accepterer vores brug af cookies pa din enhed ved at fortstte med at bruge vores webside eller ved at klikke pa Jeg accepterer. Det tager 1 minut og vil hjlpe os med at forbedre vores supportwebsted.



https://ayurvedia.ch/bosch-hbl8750uc-manual

http://granit-evolution.com/images/bt-arise-user-manual.pdf



https://gpwestlondon.com/images/bt-accord-10-manual.pdf



 $\frac{http://vdgairconditioning.nl/wp-content/plugins/formcraft/file-upload/server/content/files/162715d02}{6113f---bracketing-manual.pdf}$

copenhagenpools.com/contents//files/colt-sf-vi-manual.pdf